Fractional quantum Hall states of bosons on cones

Ying-Hai Wu, ¹ Hong-Hao Tu, ^{1,2} and G. J. Sreejith^{3,4}

¹Max-Planck-Institut für Quantenoptik, Hans-Kopfermann-Straße 1, 85748 Garching, Germany

²Physics Department, Arnold Sommerfeld Center for Theoretical Physics and Center for NanoScience, Ludwig-Maximilians-Universität München, 80333 München, Germany

³Indian Insitute for Science Education and Research, Pune 411008, India ⁴Max-Planck-Institut für Physik komplexer Systeme, 01187 Dresden, Germany (Received 19 June 2017; published 18 September 2017)

Motivated by a recent experiment, which synthesizes Landau levels for photons on cones [Schine *et al.*, Nature (London) **534**, 671 (2016)], and more generally the interest in understanding gravitational responses of quantum Hall states, we study fractional quantum Hall states of bosons on cones. A variety of trial wave functions for conical systems are constructed and compared with exact diagonalization results. The tip of a cone is a localized geometrical defect with singular curvature, which can modify the density profiles of quantum Hall states. The density profiles on cones can be used to extract some universal information about quantum Hall states. The values of certain quantities are computed numerically using the density profiles of some quantum Hall states and they agree with analytical predictions.

DOI: 10.1103/PhysRevA.96.033622

I. INTRODUCTION

The quantum Hall states observed in two-dimensional electron gases [1,2] are paradigmatic examples of topological phases of matter. Their defining characteristics are quantized Hall conductance and exponentially suppressed longitudinal conductance, which are largely independent of microscopic details and reflect the topological robustness of these states. In addition to the electromagnetic responses, the quantum Hall states also exhibit nontrivial features with respect to deformations of the metric. These gravitational responses are less studied than the electromagnetic responses, but they have attracted much attention recently [3–14].

The gravitational responses contain universal coefficients that remain invariant under small perturbations. One can compute them by adiabatic variation of wave function on torus or using the Chern-Simons field theory. For example, a quantity called Hall viscosity can be defined to characterize the response to homogeneous change of space-time metric [4–6]. For some quantum Hall states with identical electromagnetic properties, the Hall viscosity and other gravitational responses may help us to further distinguish them. It is in principle possible to measure the gravitational responses by creating local curvature on the surface where quantum Hall states reside. However, this will generally bring in some other undesirable perturbations and lead to nonuniversal phenomena. To this end, it has been proposed that one can study quantum Hall states on cones [15] where the spatial curvature is nonzero only at the tip and the quantum Hall states will only be perturbed in a small region around the tip without too much change of energetics.

Besides quantum Hall states of electrons in solid-state systems, the possibility of realizing quantum Hall states of bosons has been actively pursued for some time. A variety of bosonic quantum Hall states have been studied theoretically in previous works [16–29]. The experimental realization of these states is very challenging because the bosons generally do not carry electric charges and so do not couple to magnetic field as electrons do. There has been very exciting progress in creating synthetic magnetic field for cold atoms and photons

[30–35]. In particular, a recent experiment demonstrated Landau levels of photons on cones [35]. This paves the way towards directly measuring quantized gravitational responses of bosonic quantum Hall states.

This paper focuses on fractional quantum Hall (FQH) states of bosons on cones and is organized as follows. The main text studies one-component systems but some results of two-component systems are given in Appendix A. In Sec. II, we review the single-particle eigenstates on cones and define the many-body Hamiltonian for our systems. In Sec. III, we study several FQH states on cones using trial wave functions and exact diagonalizations. We conclude the paper with outlooks in Sec. IV.

II. MODEL

A. Single-particle Hamiltonian

A cone can be built from a disk as shown in Fig. 1(a): a section of the disk is removed (such that the remaining part spans an angle $2\pi/\beta$) and the resulting two edges are glued together. The single-particle Landau Hamiltonian is

$$\mathcal{H}_0 = \frac{1}{2M}(\mathbf{p} - \mathbf{A})^2,\tag{1}$$

where the charge of the particles and the velocity of light are taken to be 1 for simplicity, M is an effective mass, and the gauge potential $\mathbf{A} = (-By/2, Bx/2)$ generates a uniform magnetic field through the cone. We define the magnetic length as $\ell = \sqrt{\hbar/B}$ (used as the unit of length in what follows) and the cyclotron frequency as $\omega_c = B/M$. The Cartesian coordinates on the cone are called x and y, but the wave functions can be written more conveniently using the complex coordinate $z = (x + iy)/\ell$ with $\arg(z) \in [0, 2\pi/\beta]$.

As shown in Fig. 1(b), there are two types of solutions to the single-particle problem [36]. The type-I states

$$\phi_{s,m}^{I}(\mathbf{r}) = \mathcal{N}_{s,m} z^{\beta m} L_s^{\beta m} (|z|^2 / 2) e^{-|z|^2 / 4}$$
 (2)

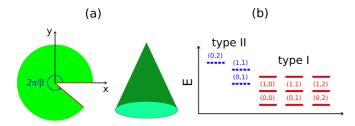


FIG. 1. (a) A cone can be built from a disk by removing a certain part and gluing the resulting two edges together. (b) The Landau levels on a cone contain type-I states Eq. (2) (red solid lines) and type-II states Eq. (3) (blue dashed lines). The quantum numbers for the states are displayed as (s,m) above the lines.

with $s=0,1,2,\ldots$ and $m=0,1,2,\ldots$ have eigenvalues $E_{s,m}^{\rm I}=(s+1/2)\hbar\omega_c$. The type-II states

$$\phi_{s,m}^{\text{II}}(\mathbf{r}) = \mathcal{N}_{s,m} z^{*\beta m} L_s^{\beta m} (|z|^2/2) e^{-|z|^2/4}$$
(3)

with s = 0, 1, 2, ... and m = 1, 2, ... have eigenvalues $E_{s,m}^{II} = (s + \beta m + 1/2)\hbar\omega_c$. The normalization factor is

$$\mathcal{N}_{s,m} = (-1)^s \sqrt{\frac{\beta s!}{2\pi 2^{\beta m} \Gamma(s + \beta m + 1)}}$$
 (4)

 $[\Gamma(x)]$ is the gamma function and the Laguerrer polynomial is

$$L_s^{\beta m}(|z|^2/2) = \sum_{k=0}^s (-1)^k \binom{s+\beta m}{s-k} \frac{1}{2^k k!} z^{*k} z^k.$$
 (5)

In the case of a flat disk with $\beta=1$, all the states with the same energy $(s+1/2)\hbar\omega_c$ form the conventional Landau level (LL) with orbital index s, which includes all the type-I states $\phi_{s,m}^{\rm I}(\mathbf{r})$ and the type-II states $\phi_{s_{\rm II},m_{\rm II}}^{\rm II}(\mathbf{r})$ satisfying $s_{\rm II}+m_{\rm II}=s$. For a general cone with $\beta\neq 1$, these states will not have the same energy but we still group them together as a LL. In the subsequent discussions, we will use $\phi_{s,m}$ with no superscript I or II to denote both types of states. The states in the lowest LL (all the type-I states with s=0) have very simple forms

$$\phi_{0,m}^{I}(\mathbf{r}) = \mathcal{N}_{0,m} z^{\beta m} e^{-|z|^2/4},$$
 (6)

which can be obtained from the states on a flat disk ($\sim z^m e^{-|z|^2/4}$) by substituting z with z^β in the polynomial part and change the normalization factor accordingly. In the limit of $\beta \to \infty$, the cone resembles the thin cylinder or torus that has been studied before [37–39]. However, the cone has an open end that extends to infinity so one can always go to a sufficiently large radius where the cone is not thin. This intuitive picture will be made more precise after we introduce the Hamiltonian.

B. Many-body Hamiltonian

The interaction between bosons is chosen to be the contact potential $V=4\pi\ell^2\sum_{i< j}\delta({\bf r}_i-{\bf r}_j)$. The prefactor $4\pi\ell^2$ is chosen such that the zeroth Haldane pseudopotential P_0 is 1 [40], which will be used as the unit of energy in all calculations. It is assumed that the bosons are confined to the lowest LL and there is no mixing with other LLs. The single-particle Hamiltonian projected to the lowest LL is a

constant proportional to the total number of bosons and can be neglected.

The number of bosons is denoted as N_b and the creation (annihilation) operator for the state $\phi_{0,m}^{\text{I}}(\mathbf{r})$ is denoted as C_m^{\dagger} (C_m). The second quantized form of the contact interaction is

$$V = \sum_{\{m_i\}} V_{m_{1,2,3,4}} C_{m_1}^{\dagger} C_{m_2}^{\dagger} C_{m_4} C_{m_3}, \tag{7}$$

where the coefficient $V_{m_{1,2,3,4}}$ is

$$\frac{\beta}{2} \left[\prod_{i=1}^{4} \frac{2^{-\beta m_i}}{\Gamma(\beta m_i + 1)} \right]^{\frac{1}{2}} \Gamma\left[\frac{\beta \sum_i m_i}{2} + 1 \right] \tag{8}$$

if and only if $m_1 + m_2 = m_3 + m_4$ and zero otherwise. As β increases, the terms with $m_1 = m_2 = m_3 = m_4$ remain nonnegligible but all other terms decay to zero in some different ways. For all the terms with $m_1 = m_3$, $m_2 = m_4$, the ones with $m_1 = m_2 \pm 1$ have slower decay rate than the others. If one fixes the maximal m_i and uses a sufficiently large β , V can be approximated as the sum of its zeroth-order part $\sum_m V_m^0 n_m n_m$ and first-order part $\sum_m V_m^1 n_m n_{m+1}$. The β value needed for this approximation to be valid increases with m, so the region closer to the cone tip will reach the thin cylinder or torus limit before the region far from the cone tip does.

The many-body Hamiltonian (7) is rotationally symmetric about the cone axis, so the total angular momentum $L_z =$ $\sum_{i=1}^{N_b} m_i$ of a system is conserved. In experimental systems, an FQH state can form within a certain area only if the particles are confined by an external potential from escaping. To model this rotationally symmetric confinement, we assume that the total energy of a system has an additional term proportional to L_z but this part will not be included explicitly in most discussions. One challenge in numerical calculations is that the number of single-particle states is infinite. For a system with a fixed total angular momentum L_z , the Hilbert space is finite as the maximum possible single-particle angular momentum is also L_z . However, the Hilbert space dimension may still be too large for numerical studies and it is desirable to further reduce the dimension by choosing a cutoff L_{max} for m_i . To make sure that the cutoff does not strongly affect the final results, we test multiple different choices to prove that the energy eigenvalues have converged very well.

III. RESULTS

In this section, we first discuss some general properties of FQH states on cones and then study the Laughlin, Jain, and Moore-Read states [41–43] in detail. The density $\rho(\mathbf{r})$ of a quantum Hall state at filling factor ν is related to the magnetic field via

$$\rho(\mathbf{r}) = \nu \frac{B(\mathbf{r})}{\Phi_0},\tag{9}$$

where $\Phi_0 = hc/e$ is the flux quantum. One manifestation of gravitational responses is that $\rho(\mathbf{r})$ also varies with spatial curvature as described by

$$\rho(\mathbf{r}) = \nu \frac{B(\mathbf{r})}{\Phi_0} + \nu S \frac{K(\mathbf{r})}{4\pi},\tag{10}$$

where S is a constant to be defined below and $K(\mathbf{r})$ is the Gaussian curvature [3,9,10,15,44]. The cones are particularly suitable for revealing the second term because the curvature of a cone is singular at its tip and vanishes everywhere else. The integral of the curvature over an area enclosing the cone tip is

$$\int K(\mathbf{r}) dA = 2\pi (1 - \beta^{-1}).$$
 (11)

For a flat disk without curvature, $\rho(\mathbf{r}) = \nu/2\pi$ in the bulk of the system and decreases to zero at the edge. When the state is realized on a cone, analytical studies suggest that $\rho(\mathbf{r})$ is only perturbed in a small region around the cone tip and stays at $\nu/2\pi$ in the region that is far from both the tip and the edge [3,44]. One can integrate over a certain area around the cone tip to obtain

$$\int \rho(\mathbf{r})dA = \nu \int \frac{B(\mathbf{r})}{\Phi_0} dA + \frac{\nu S}{2} (1 - \beta^{-1}).$$
 (12)

The second term means that there is a constant excessive charge accumulated around the cone tip. This phenomenon has been experimentally verified for integer quantum Hall states [35]. A simple way to numerically compute the quantity S in Eq. (10) is to study the state on sphere [40]. The sphere has uniform curvature satisfying the Gauss-Bonnet theorem $\int K(\mathbf{r}) dA = 4\pi$, so we integrate over the entire sphere and obtain

$$N_b = \nu N_\phi + \nu S. \tag{13}$$

The quantity *S* is called shift of the state and can be read directly from its wave function on sphere, which allows us to predict the excessive charge accumulated around the cone tip.

One can compute the density profiles on cones with different β to verify Eq. (12). Because of the rotational symmetry of the cone, the density $\rho(\mathbf{r})$ only depends on the radial distance to the cone tip and can be written as $\rho(r)$. For an eigenstate $|\Psi\rangle$ expressed in Fock space (e.g., those obtained in exact diagonalization), the density can be calculated directly as

$$\rho(\mathbf{r}) = \sum_{m} \left| \phi_{0,m}^{\mathrm{I}}(\mathbf{r}) \right|^{2} \langle \Psi | C_{m}^{\dagger} C_{m} | \Psi \rangle. \tag{14}$$

For a real space wave function $\Psi(\mathbf{r}_{1,2,\dots,N_b})$, its density can be estimated using Monte Carlo methods as

$$\rho(\mathbf{r}) = \left\langle \sum_{j=1}^{N_b} \delta(\mathbf{r} - \mathbf{r}_j) \right\rangle$$

$$= \frac{\sum_{j=1}^{N_b} \int \prod_k d\mathbf{r}_k \ \delta(\mathbf{r} - \mathbf{r}_j) |\Psi(\mathbf{r}_{1,2,\dots,N_b})|^2}{\int \prod_k d\mathbf{r}_k \ |\Psi(\mathbf{r}_{1,2,\dots,N_b})|^2}. \quad (15)$$

It is expected that $\rho(r)$ shows a peak around the cone tip, takes the uniform value $v/2\pi$ in a large part of the cone, and decreases to zero at the edge. The excessive charge Δn around the cone tip can be defined as

$$\Delta n = \int_{r < r_{\text{max}}} d\mathbf{r} \left[\rho(\mathbf{r}) - \frac{\nu}{2\pi} \right], \tag{16}$$

where the radius of integration r_{max} must be in the flat density region (i.e., far from both the tip and the edge). Reference [44]

also defined higher moments of the density profile as

$$\chi_n = \int_{r < r_{\text{max}}} d\mathbf{r} \left[\rho(\mathbf{r}) - \frac{\nu}{2\pi} \right] \frac{r^{2n}}{2^n}.$$
 (17)

The excessive charge ($\Delta n = \chi_0$) and higher moments can be calculated using Monte Carlo as

$$\chi_n = \left\langle \sum_{i=1}^{N_b} \frac{|r_i|^{2n}}{2^n} \theta(r_{\text{max}} - r_i) \right\rangle - \int_{r < r_{\text{max}}} d\mathbf{r} \frac{\nu}{2\pi} \frac{r^{2n}}{2^n}, \quad (18)$$

where $\theta(r_{\text{max}} - r_i)$ is the step function.

A. Laughlin state

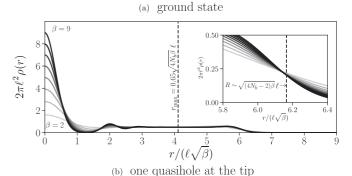
The Laughlin state at v = 1/2 on a flat disk is [41]

$$\Psi(\{z\}) = \prod_{j < k} (z_j - z_k)^2.$$
 (19)

For this and subsequent wave functions, we follow the convention of dropping the ubiquitous Gaussian factor and only keep the polynomial part. The total angular momentum of this state is $L_z = N_b(N_b - 1)$ and it is the highest-density zero-energy eigenstate of the contact interaction V. By comparing the single-particle states on disk and cone, it is easy to see that the state should be

$$\Psi(\{z\}) = \prod_{j < k} (z_j^{\beta} - z_k^{\beta})^2$$
 (20)

on a cone. It is still an exact zero-energy eigenstate of V because it vanishes as $|\mathbf{r}|^2$ when the distance \mathbf{r} between any two bosons goes to zero [45]. It can be expanded in terms



 $\beta = 9$ 0.0 0.

FIG. 2. The density profile $\rho(r)$ of the Laughlin state with $N_b=10$. (a) The ground state; (b) the state with one quasihole at the tip. The inset of (a) shows that the radius of the droplet scales with $\sqrt{\beta}$ as we expect for a system with average density $1/(4\pi)$. ℓ is the magnetic length.

of symmetric monomials using the Jack polynomial method [46]. The exact diagonalization results of several systems at $L_z = N_b(N_b - 1)$ for various β confirm that the ground states have zero energy and are identical to the Jack polynomial expansions.

The Laughlin 1/2 state has S = 1 so the excessive charge

$$\Delta n = \frac{1}{2}(1 - \beta^{-1}). \tag{21}$$

The first moment was predicted to be

$$\chi_1 = -\frac{5}{24}\beta - \frac{7}{24}\beta^{-1} + \frac{1}{2} \tag{22}$$

in Ref. [44]. The number of bosons that can be reached in experimental systems is likely to be limited in the near future, so we would like to numerically check these relations using relatively small systems. The density profiles for many cases with $N_b \leq 10$ have been computed and we find that these quantities cannot be extracted using $\beta \leq 2$ because one cannot unambiguously identify a region with flat density $1/(4\pi)$. The large β regime allows one to solve this issue but should be used with care. As we mentioned above, the Hamiltonian for a fixed N_b approaches $\sum_m V_m^0 n_m n_m + V_m^1 n_m n_{m+1}$ with $V_m^1 \ll V_m^0$ as β increases. The ground state becomes the trivial product state $|101010...\rangle$ in this limit. The energy gap in this angular momentum sector also decreases because it is of the order of V_m^1 . One should make sure that the numerically extracted values are not due to the product state |101010... in a trivial way. Figure 2(a) shows our results in the $N_b = 10$ system with $\beta \in [2,9]$, where the ground states are still sufficiently

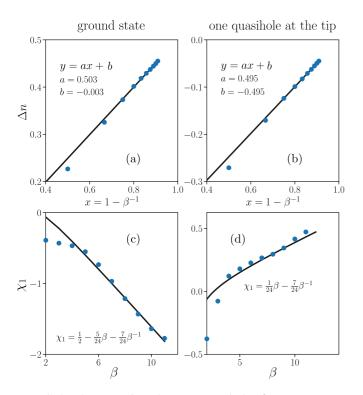


FIG. 3. The excessive charge Δn and the first moment χ_1 computed from Fig. 2. (a) Δn of the ground state; (b) Δn of the state with one quasihole at the tip; (c) χ_1 of the ground state; (d) χ_1 of the state with one quasihole at the tip. The lines in (a) and (b) are linear fits using the data points at $\beta \geqslant 4$. The lines in (c) and (d) are theoretical predictions (not fitting results using the data points).

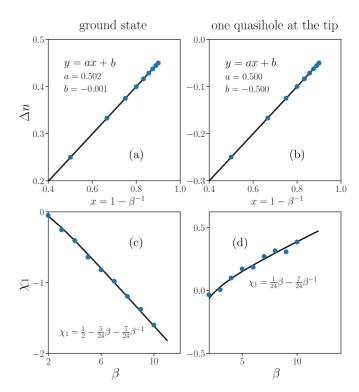


FIG. 4. The same quantities as in Fig. 3 but for the $N_b = 40$ system. The data points at $\beta = 2,3$ in (a) and (b) are also used in the linear fits and the agreement for χ_1 is much better than Fig. 3.

different from the product state. The excessive charge Δn and the first moment χ_1 computed from Fig. 2(a) are shown in Fig. 3. Equation (21) is corroborated in Fig. 3(a) where a linear fit of the data points at $\beta \geq 4$ gives $\Delta n = 0.503(1 - \beta^{-1}) - 0.003$. The results at $\beta = 2,3$ deviate from this fitting line because the flat density region is still not very flat. For the χ_1 plot in Fig. 3(c), the match between theoretical and numerical results is less impressive as χ_1 is very sensitive to oscillations of $\rho(r)$. As we turn to the $N_b = 40$ system in Fig. 4, the linear fit of Δn can be extended to $\beta = 2,3$ and a much better agreement for χ_1 is achieved.

In addition to the ground state, it is also useful to study quasihole states. The wave function for a system with one quasihole at the cone tip is

$$\Psi(\{z\})_{qh} = \prod_{j} z_{j}^{\beta} \prod_{i \le k} (z_{j}^{\beta} - z_{k}^{\beta})^{2}.$$
 (23)

The density profile of this state can also reveal important information. The excessive charge is changed to

$$\Delta n = \frac{1}{2}(1 - \beta^{-1}) - \frac{1}{2} \tag{24}$$

because the quasihole carries 1/2 charge and the first moment was predicted to be

$$\chi_1 = \frac{1}{24}\beta - \frac{7}{24}\beta^{-1} \tag{25}$$

in Ref. [44]. Figure 2(b) shows our results in the $N_b = 10$ system with $\beta \in [2,9]$. Equation (24) is corroborated in Fig. 3(c) where a linear fit of the data points at $\beta \ge 4$ gives $\Delta n = 0.495(1 - \beta^{-1}) - 0.495$. The accuracy of χ_1 in Fig. 3(d) is not very good but is greatly improved in Fig. 4(d) using the $N_b = 40$ system.

B. Jain states

In addition to the $\nu=1/2$ Laughlin state, it has been found in previous works that FQH states also appear at larger filling factors. One important class is the Jain states at $\nu=n/(n+1)$ $(n\in\mathbb{Z})$ [19,20]. They can be understood using the composite fermion theory [42] in which the bosons each absorb one magnetic flux and become composite fermions. It is sufficient to take the composite fermions as noninteracting objects in most cases, which form their effective LLs in an effective magnetic field. One can find good approximations to the low-lying states of the bosons by minimizing the effective cyclotron energy of the composite fermions in their effective LLs. In particular, if the composite fermions form an integer quantum Hall state (i.e., they fully occupy one or more effective LLs), the bosons are in an FQH state.

The filling factor of a finite-size system on a disk is not sharply defined because its density is not uniform but decreases at the edge. Nevertheless, one can roughly use the total angular momentum as a measure of the density. As we reduce the angular momentum from $N_b(N_b-1)$, the system will no longer possess zero-energy eigenstates but the composite fermion theory can help us to understand the physics in this regime. The general form of bosonic Jain states on a disk is

$$\Psi(\lbrace z\rbrace) = \mathcal{P}_{\text{LLL}}\Phi(\lbrace z\rbrace) \prod_{j < k} (z_j - z_k), \tag{26}$$

where the Jastrow factor $\prod_{j < k} (z_j - z_k)$ attaches one magnetic flux to each boson and $\Phi(\{z\})$ is a Slater determinant

$$\det \begin{bmatrix} \phi_{s_1,m_1}(\mathbf{r}_1) & \phi_{s_1,m_1}(\mathbf{r}_2) & \cdots & \phi_{s_1,m_1}(\mathbf{r}_{N_b}) \\ \phi_{s_2,m_2}(\mathbf{r}_1) & \phi_{s_2,m_2}(\mathbf{r}_2) & \cdots & \phi_{s_2,m_2}(\mathbf{r}_{N_b}) \\ \vdots & \vdots & \ddots & \vdots \\ \phi_{s_{N_b},m_{N_b}}(\mathbf{r}_1) & \phi_{s_2,m_2}(\mathbf{r}_2) & \cdots & \phi_{s_{N_b},m_{N_b}}(\mathbf{r}_{N_b}) \end{bmatrix}$$
(27)

describing composite fermions in the single-particle states $\phi_{s_1,m_1}, \phi_{s_2,m_2}, \ldots$ and $\phi_{s_{N_b},m_{N_b}}$. The Laughlin state Eq. (19) is a special case of Eq. (26) where the composite fermions only occupy their lowest effective LL. The energy of a many-body state can be quantified by the total effective cyclotron energy of the composite fermions. The states with the same effective cyclotron energy are expected to be quasidegenerate and separated by energy gaps from others with different effective cyclotron energies. In reality, the quasidegeneracy would only be clearly resolved if the number of states in that manifold is not too large, otherwise the splittings between these states would be comparable to the gaps.

To construct Jain states on cones, we need to generalize the two parts of Eq. (26). It is natural to guess that the Jastrow factor $\prod_{j < k} (z_j - z_k)$ should be replaced by $\prod_{j < k} (z_j^{\beta} - z_k^{\beta})$. The counterpart of the Slater determinant $\Phi(\{z\})$ on a cone is less obvious. Are there also two types of states in the effective LLs of composite fermions? Do they have different energies when $\beta \neq 1$? It will be demonstrated below that the Jain states on cones are

$$\Psi(\lbrace z\rbrace) = \mathcal{P}_{\text{LLL}}\Phi(\lbrace z\rbrace) \prod_{j < k} \left(z_j^{\beta} - z_k^{\beta}\right), \tag{28}$$

where $\Phi(\{z\})$ is constructed using the single-particle states on a cone with the same β as the physical bosons. The relation between Eqs. (28) and (26) are not as simple as in the Laughlin

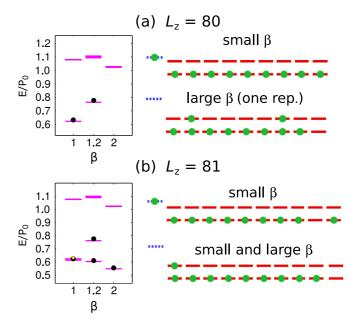


FIG. 5. The left parts show energy spectra of bosons on cones at $L_z=80$ and 81 with $L_{\rm max}=25$ in units of P_0 . The magenta lines are exact eigenstates and the black dots are composite fermion states. For $\beta=1.0$ at $L_z=81$, two states have very close energies so we use a yellow square in addition to a black dot. The right parts show the composite fermion configurations for the states. The red solid lines and blue dashed lines are defined as in Fig. 1. The presence of a green dot means that this state is occupied. For $\beta=2.0$ at $L_z=80$, there are multiple configurations with the same effective cyclotron energy and we only give one representative.

case. This is because one needs to use the single-particle states in higher LLs on the cones, which are not related to those on the disk in a simple way. The Jain states are given in real space but we can expand them in the Fock state basis, which helps us to compute their overlaps with the exact eigenstates. The main technical challenge in this process is the lowest LL projection (see Appendix B for more details).

We present the energy spectra for some $N_b = 10$ systems in Figs. 5 and 6 with $L_{\text{max}} = 25$. The most important observation is that the number of quasidegenerate states with the lowest effective cyclotron energy at a particular L_z depends on β . This can be explained as due to varying energies of the type-II states: some type-II states may be occupied at small β but they will not be favored when β gets larger. Let us study the cases with $L_z = 80$ and 72 first. As shown in Figs. 5(a) and 6(a), exact diagonalizations find a state well separated from others at $\beta = 1.0$ and 1.2. This can be explained using the composite fermion theory: there is a unique composite fermion configuration in which the state $\phi_{0,1}^{\rm II}$ is occupied. The gaps in the energy spectra vanish as β increases to 2.0 because the state $\phi_{0,1}^{II}$ shifts to higher energy and is no longer occupied. It becomes energetically more favorable to place two composite fermions in the type-I states of the s = 1 effective LL, which results in multiple composite fermion configurations with the same effective cyclotron energy. For $L_z = 81$ and 74 shown in Figs. 5(b) and 6(b), we observe an opposite process: there are multiple low-energy states at $\beta = 1.0$ and 1.2 in which the state $\phi_{0,1}^{\rm II}$ is occupied but a unique ground state emerges

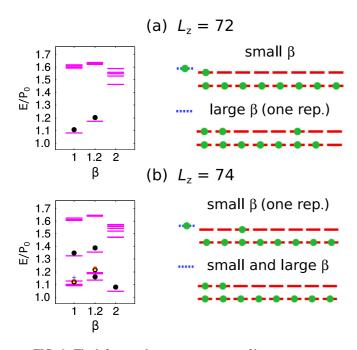


FIG. 6. The left parts show energy spectra of bosons on cones at $L_z=72$ and 74 with $L_{\rm max}=25$ in units of P_0 . The magenta lines are exact eigenstates and the black dots are composite fermion states. For $\beta=1.0$ and $\beta=1.2$ at $L_z=74$, several states have very close energies so we use a yellow square, a red star, and a blue cross in addition to a black dot. The right parts show the composite fermion configurations for the states. The red solid lines and blue dashed lines are defined as in Fig. 1. The presence of a green dot means that this state is occupied. For $\beta=2.0$ at $L_z=72$ and $\beta=1.0$ and 1.2 at $L_z=74$, there are multiple configurations with the same effective cyclotron energy and we only give one representative.

as β increases to 2.0 where the system prefers not to occupy the state $\phi_{0,1}^{II}$. The overlaps between the exact eigenstates and composite fermion states are given in Table I.

C. Moore-Read state

The Moore-Read state at $\nu = 1$ on a flat disk is [43]

$$\Psi(\lbrace z\rbrace) = \operatorname{Pf}\left(\frac{1}{z_j - z_k}\right) \prod_{j < k} (z_j - z_k), \tag{29}$$

TABLE I. The overlaps between exact eigenstates and composite fermion states in Figs. 5 and 6. The numbers are ordered such that those with lower energy appear on the left.

Figure	(L_z,β)			overlap		
2(a)	(80,1.0)	0.9954				
	(80,1.2)	0.9925				
2(b)	(81,1.0)	0.9960	0.9954			
	(81,1.2)	0.9965	0.9924			
	(81,2.0)	0.9958				
3(a)	(72,1.0)	0.9813				
	(72,1.2)	0.9823				
3(b)	(74, 1.0)	0.9809	0.9813	0.9801	0.9801	0.9851
	(74,1.2)	0.9833	0.9006	0.9082	0.9673	0.9738
	(74,2.0)	0.9798				

where Pf is the Pfaffian of the matrix $1/(z_j - z_k)$. This state has angular momentum $N_b(N_b - 2)/2$, is the exact zero-energy eigenstate of the three-body contact interaction $\sum_{i < j < k} \delta(\mathbf{r}_i - \mathbf{r}_j)\delta(\mathbf{r}_j - \mathbf{r}_k)$, and can be expanded using the Jack polynomial method [46]. In previous works, it was proposed that this state can be realized in systems with two-body contact interaction based on numerical results on sphere and torus [19]. We have computed the ground states on disk for the $N_b = 12$ system with several different cutoff L_{max} . The overlap between the exact eigenstates and the Moore-Read state decreases rapidly as L_{max} gets larger (from 0.8276 at $L_{\text{max}} = 10$ and 0.3444 at $L_{\text{max}} = 15$). Based on the same argument used for the Laughlin state, the Moore-Read state on cones should be

$$\Psi(\lbrace z\rbrace) = \text{Pf}\left(\frac{1}{z_j^{\beta} - z_k^{\beta}}\right) \prod_{j < k} \left(z_j^{\beta} - z_k^{\beta}\right). \tag{30}$$

It is still a zero-energy eigenstate, which we confirm explicitly using exact diagonalization. This state is compared with the exact eigenstates of the $N_b=12$ system at several different β and $L_{\rm max}$. The overlap also decreases rapidly as $L_{\rm max}$ gets larger (from 0.8492 at $L_{\rm max}=10$ to 0.3905 at $L_{\rm max}=15$ when $\beta=1.5$). These results suggest that it may be difficult to observe the Moore-Read state on cones with small N_b . The Moore-Read state has S=1 so the excessive charge

$$\Delta n = 1 - \beta^{-1}.\tag{31}$$

Figure 7 shows the density profiles and linear fits of Δn . It appears that the fitting coefficient is already quite accurate in the $N_b = 10$ system [Figs. 7(a) and 7(c)]. However, this is a coincidence because the result is unstable when we study the systems with $N_b = 12 \sim 16$. This is due to oscillation of $\rho(r)$ in the central part of the cone and can be greatly suppressed as we go to $N_b \ge 40$ [Figs. 7(b) and 7(d)].

IV. CONCLUSION

In conclusion, we have constructed trial wave functions for FQH states on cones, compared them with exact diagonalization results, and studied their gravitational responses to the singular curvature at the cone tip. The Laughlin state and Jain states are found to be accurate descriptions of bosons with contact interaction. However, the Moore-Read state is not a good approximation in many cases. The existence of two types of states in the single-particle spectrum is inherited by the composite fermions, which leads to dramatic consequences such as the appearance and/or disappearance of unique ground states at certain angular momenta. Analytical predictions about the density profiles on the cones are substantiated by our numerical results. It would be very useful if one could develop an efficient projection method (something similar to the Jain-Kamilla procedure [47]) to compute the density profiles of the Jain states and extract their gravitational responses.

ACKNOWLEDGMENTS

Exact diagonalization calculations are performed using the DiagHam package for which we are grateful to all the authors. This work was supproted by the DFG within the Cluster of Excellence NIM.

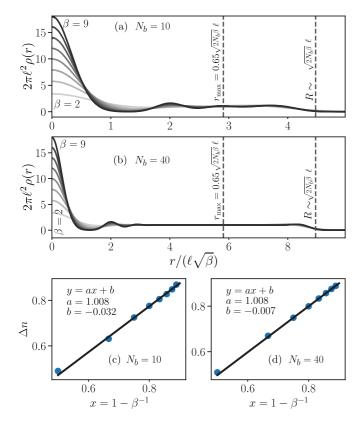


FIG. 7. The density profile $\rho(r)$ and the excessive charge Δn of the Moore-Read state. (a) $\rho(r)$ of the $N_b=10$ system; (b) $\rho(r)$ of the $N_b=40$ system; (c) Δn computed from (a); (d) Δn computed from (b). The lines in (c) and (d) are linear fits where (c) uses the data points at $\beta \geqslant 4$ and (d) uses all the data points.

APPENDIX A: TWO-COMPONENT BOSONS

For two-component systems, the internal states will be labeled using $\sigma=\uparrow$, \downarrow . The number of bosons with internal state σ is denoted as N_b^σ ($N_b=N_b^\uparrow+N_b^\downarrow$ in this case) and the creation and annihilation operators are supplemented by a subscript σ . The bosons have contact interaction whose strength is independent of the internal states. The second quantized Hamiltonian is

$$V = \sum_{\{m_i\}} V_{m_{1,2,3,4}} C_{\sigma_1,m_1}^{\dagger} C_{\sigma_2,m_2}^{\dagger} C_{\sigma_4,m_4} C_{\sigma_3,m_3}$$
 (A1)

with $V_{m_{1,2,3,4}}$ being the same as for one-component bosons. The zero-energy eigenstate in this case is the $\nu=2/3$ Halperin 221 state [48]

$$\Psi(\lbrace z^{\uparrow}\rbrace, \lbrace z^{\downarrow}\rbrace) = \prod_{j < k} \left(z_{j}^{\uparrow\beta} - z_{k}^{\uparrow\beta} \right)^{2} \prod_{j < k} \left(z_{j}^{\downarrow\beta} - z_{k}^{\downarrow\beta} \right)^{2}$$

$$\times \prod_{j,k} \left(z_{j}^{\uparrow\beta} - z_{k}^{\downarrow\beta} \right), \tag{A2}$$

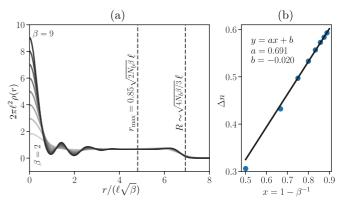


FIG. 8. The density profile $\rho(r)$ and the excessive charge Δn of the Halperin 221 state with $N_b=16$. The line in (b) is a linear fit of the data points at $\beta \geqslant 4$.

which we have checked explicitly in exact diagonalizations. This state has S=2 so the excessive charge

$$\Delta n = \frac{2}{3}(1 - \beta^{-1}),\tag{A3}$$

which is confirmed by our numerical results in Fig. 8.

APPENDIX B: LOWEST LANDAU LEVEL PROJECTION

To expand Eq. (28) using symmetric monomials, we need to know the LLL projection

$$\mathcal{P}_{\text{LLL}}\phi_{s_1 m_1} z^{\beta m_2} \tag{B1}$$

for both type-I and type-II single particles ϕ . The Gaussian and normalization factors in ϕ are not important for these calculations so we will neglect them. The useful quantities are the coefficients $C^{\mathrm{II},m}_{s_1,m_1;m_2}$ and $C^{\mathrm{II},m}_{s_1,m_1;m_2}$ in

$$\mathcal{P}_{LLL}z^{\beta m_1}L_{s_1}^{\beta m_1}(|z|^2/2)z^{\beta m_2} = \sum_{m} C_{s_1,m_1;m_2}^{I,m} z^{\beta m}$$
 (B2)

$$\mathcal{P}_{\text{LLL}} z^{*\beta m_1} L_{s_1}^{\beta m_1} (|z|^2 / 2) z^{\beta m_2} = \sum_{m} C_{s_1, m_1; m_2}^{\text{II}, m} z^{\beta m}.$$
 (B3)

By multiplying $z^{\beta m} \exp(-|z|^2/2)$ on both sides and integrating over the entire cone, we find that the values are

$$C_{s_1,m_1;m_2}^{1,m} = \delta_{m,m_1+m_2} \sum_{k=0}^{s_1} (-1)^k \frac{1}{k!} \binom{s_1 + \beta m_1}{s_1 - k}$$

$$\times \frac{\Gamma[k + \beta(m_1 + m_2) + 1]}{\Gamma[\beta(m_1 + m_2) + 1]}$$
(B4)

$$C_{s_{1},m_{1};m_{2}}^{\Pi,m} = \delta_{m,m_{2}-m_{1}} \sum_{k=0}^{s_{1}} (-1)^{k} \frac{1}{k!} \binom{s_{1} + \beta m_{1}}{s_{1} - k}$$

$$\times \frac{2^{\beta m_{1}} \Gamma[k + \beta m_{2} + 1]}{\Gamma[\beta(m_{2} - m_{1}) + 1]}.$$
(B5)

- K. v. Klitzing, G. Dorda, and M. Pepper, Phys. Rev. Lett. 45, 494 (1980).
- [2] D. C. Tsui, H. L. Stormer, and A. C. Gossard, Phys. Rev. Lett. 48, 1559 (1982).
- [3] X. G. Wen and A. Zee, Phys. Rev. Lett. 69, 953 (1992).
- [4] J. E. Avron, R. Seiler, and P. G. Zograf, Phys. Rev. Lett. 75, 697 (1995).
- [5] P. Lévay, J. Math. Phys. 36, 2792 (1995).
- [6] N. Read, Phys. Rev. B 79, 045308 (2009).
- [7] N. Read and E. H. Rezayi, Phys. Rev. B 84, 085316 (2011).
- [8] C. Hoyos and D. T. Son, Phys. Rev. Lett. 108, 066805 (2012).
- [9] T. Can, M. Laskin, and P. Wiegmann, Phys. Rev. Lett. 113, 046803 (2014).
- [10] G. Y. Cho, Y. You, and E. Fradkin, Phys. Rev. B 90, 115139 (2014).
- [11] A. G. Abanov and A. Gromov, Phys. Rev. B 90, 014435 (2014).
- [12] Y. You, G. Y. Cho, and E. Fradkin, Phys. Rev. X 4, 041050 (2014).
- [13] A. Gromov, G. Y. Cho, Y. You, A. G. Abanov, and E. Fradkin, Phys. Rev. Lett. 114, 016805 (2015).
- [14] B. Huang, Phys. Rev. B 91, 235101 (2015).
- [15] R. R. Biswas and D. T. Son, Proc. Natl. Acad. Sci. 113, 8636 (2016).
- [16] S. Viefers, T. H. Hansson, and S. M. Reimann, Phys. Rev. A 62, 053604 (2000).
- [17] N. R. Cooper, N. K. Wilkin, and J. M. F. Gunn, Phys. Rev. Lett. 87, 120405 (2001).
- [18] B. Paredes, P. Fedichev, J. I. Cirac, and P. Zoller, Phys. Rev. Lett. 87, 010402 (2001).
- [19] N. Regnault and T. Jolicoeur, Phys. Rev. Lett. 91, 030402 (2003).
- [20] C.-C. Chang, N. Regnault, T. Jolicoeur, and J. K. Jain, Phys. Rev. A 72, 013611 (2005).
- [21] E. H. Rezayi, N. Read, and N. R. Cooper, Phys. Rev. Lett. 95, 160404 (2005).
- [22] T. Graß, B. Juliá-Díaz, N. Barberán, and M. Lewenstein, Phys. Rev. A 86, 021603 (2012).
- [23] S. Furukawa and M. Ueda, Phys. Rev. A 86, 031604 (2012).
- [24] S. Furukawa and M. Ueda, Phys. Rev. Lett. 111, 090401 (2013).

- [25] Y.-H. Wu and J. K. Jain, Phys. Rev. B 87, 245123 (2013).
- [26] N. Regnault and T. Senthil, Phys. Rev. B 88, 161106 (2013).
- [27] T. Graß, D. Raventós, M. Lewenstein, and B. Juliá-Díaz, Phys. Rev. B 89, 045114 (2014).
- [28] M. L. Meyer, G. J. Sreejith, and S. Viefers, Phys. Rev. A 89, 043625 (2014).
- [29] S. D. Geraedts, C. Repellin, C. Wang, R. S. K. Mong, T. Senthil, and N. Regnault, Phys. Rev. B 96, 075148 (2017).
- [30] N. Gemelke, E. Sarajlic, and S. Chu, arXiv:1007.2677.
- [31] M. Aidelsburger, M. Atala, M. Lohse, J. T. Barreiro, B. Paredes, and I. Bloch, Phys. Rev. Lett. 111, 185301 (2013).
- [32] H. Miyake, G. A. Siviloglou, C. J. Kennedy, W. C. Burton, and W. Ketterle, Phys. Rev. Lett. 111, 185302 (2013).
- [33] M. Aidelsburger, M. Lohse, C. Schweizer, M. Atala, J. T. Barreiro, S. Nascimbène, N. Cooper, I. Bloch, and N. Goldman, Nature Phys. 11, 162 (2015).
- [34] S. Mittal, S. Ganeshan, J. Fan, A. Vaezi, and M. Hafezi, Nature Photon. 10, 180 (2016).
- [35] N. Schine, A. Ryou, A. Gromov, A. Sommer, and J. Simon, Nature (London) 534, 671 (2016).
- [36] M. J. Bueno, C. Furtado, and A. M. d. M. Carvalho, Eur. Phys. J. B 85, 1 (2012).
- [37] A. Seidel, H. Fu, D.-H. Lee, J. M. Leinaas, and J. Moore, Phys. Rev. Lett. 95, 266405 (2005).
- [38] E. J. Bergholtz and A. Karlhede, J. Stat. Mech. (2006) L04001.
- [39] B. A. Bernevig and N. Regnault, arXiv:1204.5682.
- [40] F. D. M. Haldane, Phys. Rev. Lett. 51, 605 (1983).
- [41] R. B. Laughlin, Phys. Rev. Lett. **50**, 1395 (1983).
- [42] J. K. Jain, Phys. Rev. Lett. 63, 199 (1989).
- [43] G. Moore and N. Read, Nucl. Phys. B 360, 362 (1991).
- [44] T. Can, Y. H. Chiu, M. Laskin, and P. Wiegmann, Phys. Rev. Lett. 117, 266803 (2016).
- [45] S. A. Trugman and S. Kivelson, Phys. Rev. B 31, 5280 (1985).
- [46] B. A. Bernevig and F. D. M. Haldane, Phys. Rev. Lett. **100**, 246802 (2008).
- [47] J. K. Jain and R. K. Kamilla, Int. J. Mod. Phys. B 11, 2621 (1997).
- [48] B. I. Halperin, Helv. Phys. Acta 56, 75 (1983).